Agenda - 20 November 2019

SOUTH GIPPSLAND SHIRE COUNCIL Organisational Performance Report

July 2019 to September 2019

South Gippsland Shire Council



9 Smith Street, (Private Bag 4) Leongatha Victoria 3953 P. (03) 5662 9200 F: (03) 5662 3754

council@southgippsland.vic.gov.au www.southgippsland.vic.gov.au

Our Vision

South Gippsland Shire will be a place where our quality of life and sense of community are balanced by sustainable and sensitive development, population and economic growth.

Contents

Annual Plan Overview	4
What do my rates pay for	6
Council Plan Initiatives	
Objective Overview 1:	
Strengthen Economic Growth & Prosperity	8
Objective Overview 2:	
Build Strong Partnerships, Strengthen Arts & Culture & Deliver Equitable Outcomes & Annual Initiatives	1:
Objective Overview 3:	
Improve South Gippsland's Built Assets & Value our Natural Environment & Annual Initiatives	18
Objective Overview 4	
Enhance Organisational Development & Implement Governance Best Practice & Annual Initiatives	24
Financial Performance	3
Capital Works Program - Traffic Light Report	3!



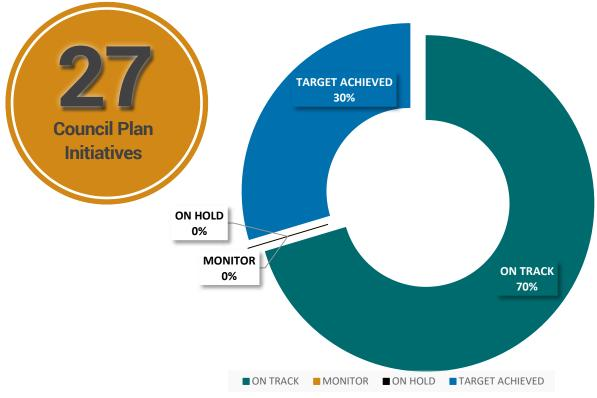
South Gippsland Shire Council Ordinary Meeting of Council No. 440 - 20 November 2019



South Gippsland Shire Council's 2019/20 Annual Budget and 2017-2021Council Plan are reviewed annually and include key Strategic Outcomes, Objectives and Initiatives. A series of indicators are allocated to the four Outcomes of the Council Plan and progress against these indicators and service performance measures are outlined within this report.

The Council's Organisational Performance Report for the period July 2019 to September 2019 provides detailed reporting on Council's performance against the Annual Plan Initiatives, Strategic Planning, Financial Performance and Capital Works Programs.

This section summarises the most current results for the progress of Council in relation to outcome indicators and service performance measures in the Revised Council Plan 2017-2021. It is anticipated that all 27 Council Plan initiatives will be delivered at the end of this financial year.



Guide to Progress Report

Indicator	Progress Title	Progress Detail
	ON TRACK	The progress performance for the indicator is achieving target. All elements of the indicator/project are on track.
	MONITOR	The progress performance for the indicator is close to target and is being monitored to achieve target. All elements of the indicator/project are improving to 'On-Track' or 'Target Achieved' status.
	ON HOLD	Project has been placed on-hold due to a set of circumstances or changes in legislation.
	TARGET ACHIEVED	Project has achieved target and is completed. No further action is required.

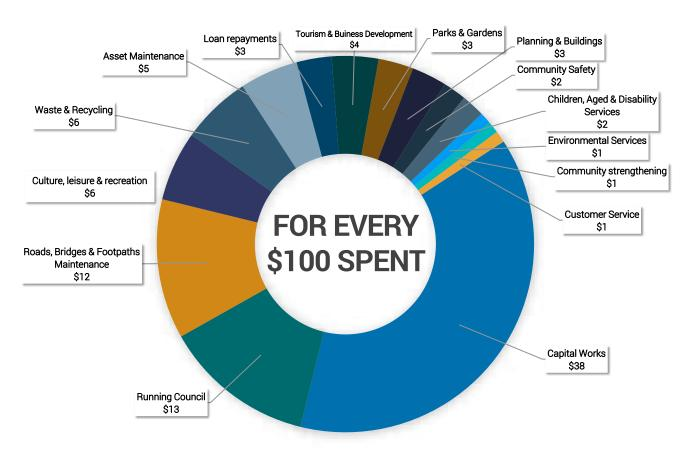
Strategic Objective - Overall Performance

Progress Performance	ON TRACK	MONITOR	ON HOLD	TARGET ACHIEVED
			\bigcirc	\bigcirc
Strategic Objective 1	000/	00/	00/	000/
Strengthen Economic Growth and Prosperity	80%	0%	0%	20%
5 Initiatives	4 Initiatives			1 Initiative
Strategic Objective 2		00/	00/	500/
Build Strong Partnerships, Strengthen Arts & Culture & Deliver Equitable Outcomes	50%	0%	0%	50%
4 Initiatives				
Strategic Objective 3	700/	00/	00/	000
Improve South Gippsland's Built Assets & Value our Natural Environment	78%	0%	0%	2 22%
9 Initiatives				
Strategic Objective 4	670/	00/	00/	220/
Enhance Organisational Development & Implement Governance Best Practice	67%	0%	0%	33% 3 Initiatives
9 Initiatives				

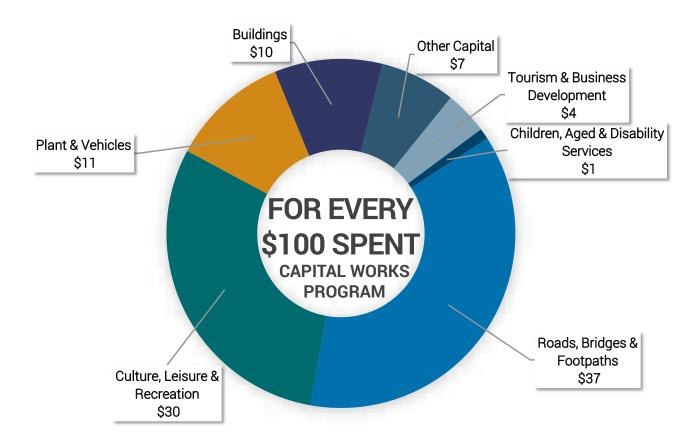
What do my rates pay for in South Gippsland

To deliver our diverse community and business services, we collect rates and charges from all property owners in our Shire.

Here is a breakdown, showing how every \$100 will be spent in the 2019/20 Annual Budget.



Here is a breakdown, showing how every \$100 will be spent in the Capital Works Program as part of the 2019/20 Annual Budget.



Strengthen Economic Growth & Prosperity



STRATEGIC OBJECTIVES

- 1.1 Develop a 'vision' for the future growth and development of the Shire in partnership with the community.
- 1.2 Identify Priority Projects and advocate to the State and Federal Governments for funding and support.
- **1.3** Develop a strategy to grow the Shire, attract investment and promote tourism consistent with the 'vision'.
 - 1.3.1 Review and implement the Economic Development and Tourism Strategy to provide direction to support our businesses to grow, generate employment and pursue economic development and the attraction of visitors.
 - 1.3.2 Undertake a review of residential, commercial and industrial land supply to ensure that it is adequate to support growth.
 - 1.3.3 Support our diversified agricultural sector.
 - 1.3.4 Investigate feasibility of further extensions and upgrades to the Rail Trails, particularly between Leongatha and Korumburra and explore opportunities to develop nationally significant trails.

Objective Overview

A strong, resilient and growing regional economy with vibrant commercial precincts where businesses are supported and jobs created.


Our region's agriculture, value adding, food production and manufacturing sectors are promoted and supported, recognising that the diversity and strength of these industries is the major economic base of the Shire.

Attracting businesses, investments, tourism and new residents will grow the Shire.

A well-planned Shire that identifies areas for population growth, protects natural resources and agricultural land, guides development, considers climate change and encourages sustainable economic growth – all supported by appropriate infrastructure.

The unique character of our smaller towns is recognised and supported.

- 1.3.5 Finalise South Gippsland's Branding Strategy that supports the regional 'Destination Gippsland' branding and use both brands to promote the Shire.
- 1.3.6 Encourage increased tourism through the support of local community events and initiatives.
- 1.3.7 Undertake a feasibility study into establishing a multipurpose 'Equestrian / Expo Centre' within the Shire.
- 1.4 Undertake a coastal study to explore opportunities for developing the Shire's coastal areas, while still protecting the coastline and environment.



Annual Initiatives Year 3 2019/20 Major Initiatives

Identify and target Priority Projects requiring external funding and advocate to State and Federal Governments seeking funds to implement them.

Infrastructure Delivery and Economic Development and Tourism

Develop and commence implementation of a 10+ year Community Vision over the two year term of the Administrators, by instigating a significant community consultation project. The scope and process to be defined and reported to Council within the 2019/20 financial year.

Corporate and Community Strengthening

Develop and implement a 'Community Leadership Education Program' to enhance understanding of the role and purpose of Local Government, the services provided by Council, legislative and resource constraints, financial position and the roles and responsibilities of Administrators and the organisation.

Community Strengthening and Corporate

Initiatives

Coastal Strategy developed and presented to Council for adoption by 30 June 2020.

Planning

Council Plan Indicator

At least one delegation per year will be made to State and Federal politicians to advocate for the Shire's requirements.

Chief Executive Office

South Gippsland Shire Council Ordinary Meeting of Council No. 440 - 20 November 2019

Service Performance Indicator

Council planning decisions upheld at VCAT

Local Government Performance Reporting Framework

Progress Performance



Major Initiatives Indicator	Action/Target	Progress Comment	Status
Identify and target 'Priority Projects' requiring external funding and advocate to State and Federal Governments seeking funds to implement them, particularly 'project ready' priorities.	by 30 June 2020.	 Council identified and adopted in September 2019 its 2019/20 Priority Projects: Priority Projects for advocacy: Great Southern Rail Trail Extension Stage 1 - Leongatha to Korumburra; Great Southern Rail Trail Extension Stage 2 - Korumburra to Nyora; and Korumburra Community Hub. 	
Infrastructure Delivery and Economic Development and Tourism		 Priority Projects for development: Korumburra Streetscape; and Leongatha Community Hub. 	

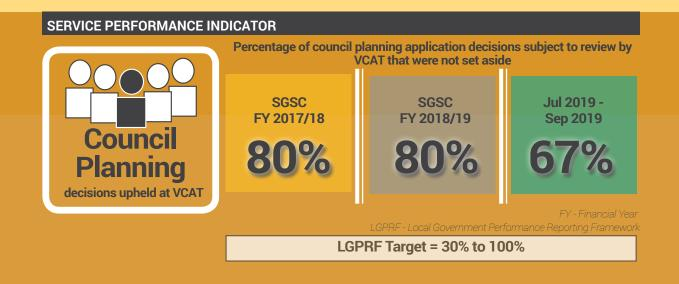
Progress Performance



Major Initiatives			
Indicator	Action/Target	Progress Comment	Status
Develop and commence implementation of a 10+ year Community Vision over the two year term of the Administrators, by instigating a significant community consultation project. The scope and process to be defined and reported to Council within the 2019/20 financial year.	by 30 June 2020.	A project scope which includes public consultation processes will be presented in a report to Council during the third quarter of the financial year.	
Corporate and Community Strengthening			
	by 30 June 2020.	Community Strengthening Officers participated in the Victorian Local Government Association (VLGA) <i>'Local Women Leading Change'</i> workshop on the 6 August 2019.	
		Work commenced on developing a draft 'Community Leadership Education Program', Council will be briefed on a Community Leadership proposal in November 2019	
financial position and the roles and responsibilities of Administrators and the organisation.		Current Community leaders training program ' <i>Changemakers</i> ' has been effective with 15 people completing the program, with the final session to be held on 29 November 2019.	
Community Strengthening and Corporate			

Initiatives			
Indicator	Action/Target	Progress Comment	Status
Coastal Strategy developed and presented to Council for adoption by	by 30 June 2020.	A Council briefing will occur in November 2019 to update Aministrators on the progress of a Coastal Strategy.	
30 June 2020.		Following this briefing, a Council report will be presented at the December 2019 Ordinary	
Planning		Meeting of Council.	

Indicator	Action/Target	Progress Comment	Status
At least one delegation per year will be made to State and Federal politicians to advocate for the Shire's requirements.	At least one delegation annually	Council adopted its Priority Projects at the 25 September 2019 Ordinary Meeting of Council.	



Build Strong Partnerships, Strengthen Arts & Culture & Deliver Equitable Outcomes



STRATEGIC OBJECTIVES

- 2.1 Update and implement strategies for 'Community Strengthening' and 'Engagement'.
 - 2.1.1 Where appropriate support community groups to achieve projects they have ownership of and want to progress.
 - 2.1.2 Investigate opportunities to consider a model for community self-determination to facilitate working in partnership with the community.
- 2.2 Review and update recreation, aquatic and the paths and trails strategies.
 - 2.2.1 Review the Recreation Strategy.
 - 2.2.2 Review and update the Paths and Trails Strategy to determine where regional and local connections are required.
 - 2.2.3 Renew and maintain aquatic facilities in accordance with the Asset Management Plan and the Aquatic Strategy.
- 2.3 Update and continue to implement the Blueprint for Social Community Infrastructure so that services and the associated supporting infrastructure are planned, ready for business and population growth.

Objective Overview

A Council that listens and continues to involve its community in decision making and delivery of services and projects.

Support for the Arts and Culture sector and its role in both enhancing community identity and contributing to wellbeing, tourism and economic development.

Communities are supported by appropriate and relevant services.

A Council committed to act in ways that are compatible with human rights.

- 2.4 Implement the Arts and Strategy and support growth of the sector.
- 2.5 Implement the Active Ageing Strategy.
- 2.6 Determine and implement the arrangements for the future Aged and Disability services provision, including advocating for those affected by Federal policy service delivery changes.
- 2.7 Develop and implement a Youth Strategy to determine the needs of young people and assist them to have a voice regarding matters that affect them.



- Number of active Library Members
- Number of visits to Aquatic Facilities in the Shire
- Number of children and Aboriginal children attending Maternal Child and Health service

Local Government Performance Reporting Framework

Annual Initiatives Year 3 2019/20 Initiatives

Recreation Strategy completed and presented to Council for adoption by 30 June 2020.

Infrastructure Planning

Implement first year activities of the Youth Strategy to encourage initiatives in youth participation and engagement and report progress through Council's Organisational Performance Reports.

Community Strengthening

Council Plan Indicator

The effectiveness of efforts to gain State and Federal government funding for community projects will be measured by the number of grants submitted for funding and the number of grants announced, with the aim of 30 per cent of applications submitted to be funded.

Infrastructure Delivery

The effectiveness of efforts to support community groups to achieve their projects will be addressed through the annual review of the Community Grants Program and the number of applications submitted by Council on behalf of community groups.

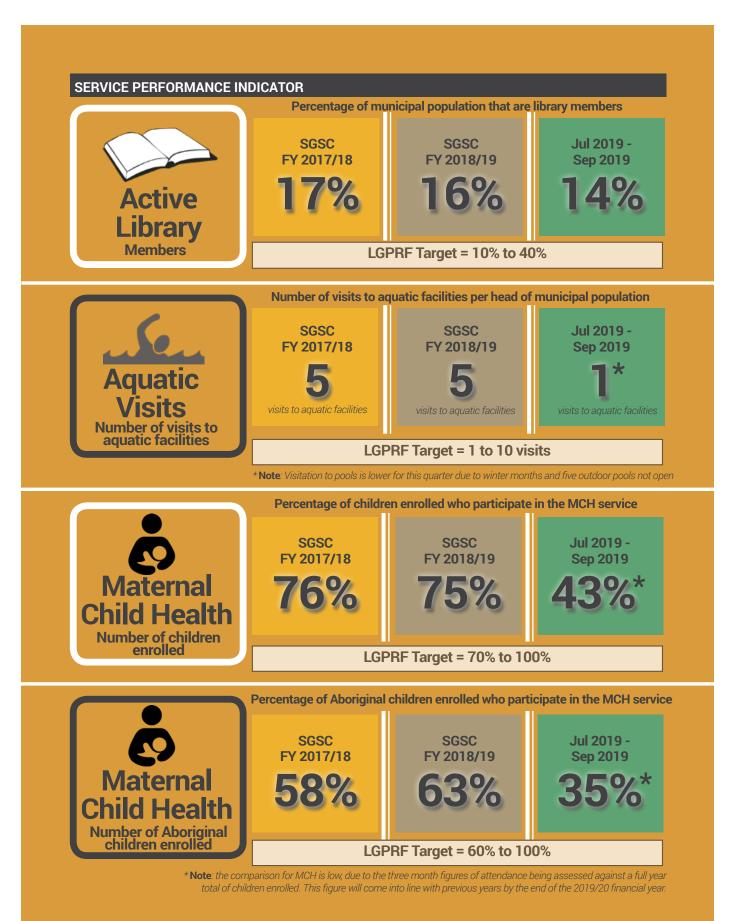
Community Strengthening

Progress Performance



nitiatives				
Indicator	Action/Target	Progress Comment	Status	
Recreation Strategy completed and presented to Council	by 30 June 2020.	The Draft South Gippsland 2020-2030 Sport and Recreation Strategy has been prepared.		
for adoption by 30 June 2020.		The Draft Strategy will be released to reserve and stadium committees and key stakeholders for consultation in quarter three of the financial year.		
Infrastructure Planning		The submissions received from committees and stakeholders on the Draft Strategy will be considered at the May 2020 Ordinary Meeting of Council.		
Implement first year activities of the Youth Strategy to encourage initiatives in youth participation and engagement and report progress through Council's Organisational Performance Reports. Community Strengthening	by 30 June 2020.	 The following activities and events took place to encourage youth participation: Learner to Probationary Driver (L2P) program received 24 participants; Ongoing implementation of the "FReeZA" event with a mid-year report lodged in July 2019; Planning for the major Gippsland All Ages event; Application lodged in September 2019 for a 'HEY Grant' Victorian Government funding; Young musicians in Mirboo North were supported to perform at the Community Market on 26 September 2019; Emerging Youth Networks initial discussions with young people conducted at: Mirboo North - 6 August 2019; Mary McKillop College Leongatha - 31 July 2019; and Toora - 18 September 2019 Council officer assisted Mirboo North Secondary College careers and mentoring activity on 16 September 2019; and Council officer participated at the Youth Affairs Council Victoria Regional Forum on 25 September 2019. 		

COUNCIL PLAN 2017-2				
Indicator	Action/Target	Progress Co	mment	Status
Number of grants submitted to State and Federal governments for projects.	30 per cent of applications submitted to be funded.	78 per cent have been a	of assessed applications pproved for funding totallin 30 September 2019.	ig
Infrastructure Delivery		Approved - 7 Not Approve Pending - 1		
\$1.4M Received in External Grant Funding	SGS TARC 30		SGSC FY 2018/19 84%	Jul 2019 - Sep 2019 78%
LIST OF THE APPROVE Project		NTS Inding Amount	Project	Funding Amoun
Impact of Bushfire on Reg	jional Growth	\$20,000	Fullers Road (Black Spot)	\$261,000
Roadside Weeds and Pests Program Boolarra - Mirboo North Road (Black Spot)		\$52,952	Mt Lyall Road (Black Spot) \$251,00
		\$327,600	Gambling Harm Preventio Program - <i>Shift the Work</i> <i>Life Balance</i>	on \$150,000
Stewarts Road (Black Spc	ot)	\$436,800		
The effectiveness of efforts to support community groups to achieve their projects will be addressed through the annual review of the Community Grants Program and the number of applications submitted to Council on behalf of community groups.	Number of applications submitted to Council on behalf of community groups.	for the Sma 6 application \$6,140. Small Grant Application Application Emergency Application	applications submitted an II and Emergency Grants Pr ns approved, with funding a Received - 10 Approved - 5 Grants Program Received - 1 Approved - 1	rogram with
Community Strengthening		approved ar This funding one assessi These 40 ap assessed ar	cations assessed 55 per ce ad above target of 30 per ce g amount does not include i ments of the Community Gi oplications received are cur and are scheduled for determ mber 2019 Council Meeting	ent. round rant Program. rently being nination at



Improve South Gippsland's Built Assets & Value our Natural Environment



STRATEGIC OBJECTIVES

- 3.1 Improve management of roads and roadsides through enhanced operational practices, increased funding and continued advocacy to VicRoads.
 - 3.1.1 Implement the Footpath Extension Program.
- 3.2 Facilitate community and business renewable energy programs and sustainable practices to reduce the Shire's carbon footprint.
 - 3.2.1 Waste Management and Sustainability strategies implemented.
- 3.3 Promote a safe and healthy community through our municipal public health programs, Emergency Management Plans and regulatory activities that meet our statutory obligations.
 - 3.3.1 Undertake an operational review of the implementation of Council's 'Compliance and Enforcement Policy', taking into consideration community concerns and regulatory requirements.
 - 3.3.2 Develop educative tools and processes to assist community members understand the Planning and Enforcement processes.

Objective Overview

Our infrastructure is well-maintained and our asset management practices ensure they are sustainable and fit for purpose.

Council encourages sustainable practices, seeks to reduce its carbon footprint and diverts a greater proportion of its waste away from landfill.

Council seeks to protect and enhance the natural environment.

Revitalisation of our major commercial precincts will be encouraged through infrastructure and streetscape renewals.

- 3.4 Undertake a review of the Council's Building Portfolio to ensure it meets community needs.
 - 3.4.1 Council to receive a report on the use of Design Panels for major projects and other development in the municipality.
- 3.5 Review the Strategic Land Review Project in regard to public open spaces in Venus Bay.
- 3.6 Advocate to Parks Victoria, DELWP and other relevant stakeholders to improve access, parking, safety and user-friendliness of beaches, State and National Parks, conservation areas and natural assets.
 - 3.6.1 Undertake an investigation of caravan parks and camping grounds at Sandy Point.
- **3.7** Council to play an advocacy role for townships that demonstrate 70% or greater community support, for sewerage infrastructure.

Agenda - 20 November 2019

Year 3 2019/20 Major Initiatives

Invest a further \$1M for one year into the maintenance of Council's road and roadside infrastructure and report on activities in the Performance Reports.

- · Gravel roads;
- Rural roadside vegetation;
- Footpath extensions; and
- Drainage.

Operations

Initiatives

Commence a review of Council's Building Portfolio by 30 June 2020.

Infrastructure Planning

Open Space Strategy completed and presented to Council for adoption by 30 June 2020.

Planning

Review and update the Compliance and Enforcement Policy and presented to Council for adoption.

Regulatory Services

Work collaboratively with leaders from various water management authorities and agencies through DELWP's 'Western Port Integrated Water Management Forum' and the 'Central and South Gippsland Integrated Water Management Forum,' to create a vision and strategic actions reflecting the unique and environmental context of each catchment and their communities.

Updates will be reported in Council's Organisational Performance Reports.

Infrastructure Planning

Advocate infrastructure interests of the local boating community to the State Government, for access to improved facilities, car parking, boat ramp fees and financial support to the Coast Guard.

Economic Development and Tourism

Investigate safer alternatives and effective mechanisms in roadside weed management, than the use of herbicides and generate an 'Options Paper' for Council's consideration.

Annual Initiatives

Infrastructure Planning and Infrastructure Operations

Service Performance Indicator

- Community satisfaction with sealed local roads
- Kerbside collection waste diverted from landfill
- Number of successful animal management prosecutions
- Number of critical and non-compliance outcome notifications to food premises

Local Government Performance Reporting Framework

Council Plan Indicator

The readiness to make the most of government funding opportunities will be measured by the number of investment-ready projects prepared, with the aim of at least two ready at any time.

Infrastructure Delivery

Kerbside collection waste diverted from landfill, will be monitored in accordance with the Local Government Performance Reporting Framework.

Infrastructure Planning

Progress Performance



Major Initiative				
	Indicator	Action/Target	Progress Comment	Status
	Invest a further \$1M for one year into the maintenance of Council's road and roadside infrastructure and report on activities in the Performance Reports.	by 30 June 2020.	A funding increase of \$900,000 has been allocated in the 2019/20 Annual Budget. Of this, \$250,000 has been dedicated to rural roadside vegetation and \$650,000 has been allocated to gravel roads and drainage.	
	 Gravel roads; Rural roadside vegetation; Footpath extensions; and 			

• Drainage.

Operations

Indicator	Action/Target	Progress Comment	Status
Commence a review of Council's Building Portfolio by 30 June 2020.	by 30 June 2020.	A Building Condition Assessment and early prediction modelling has been undertaken to inform and complement the Portfolio Review.	
Infrastructure Planning			
Open Space Strategy completed and presented to Council for adoption by 30 June 2020.	by 30 June 2020.	A comprehensive open space inventory and accessibility (walkability) analysis has been mapped which is being reviewed by the project group. Council is currently developing a Social Return on Investment (SROI) model for open spaces.	
Planning		Following this progress, Council will seek comment from stakeholders and the community on the use, quantity and quality of public open space availability. Consultation will be undertaken in February 2020 to understand how the open space network provides active and passive recreation opportunities for our community, both now and into the future.	
		The comments collected along with internal and agency advice will inform the development of a new Open Space Strategy that will be presented to Council in June 2020."	

Initiatives		
Action/Target	Progress Comment	Status
by 30 June 2020.	This will be undertaken and completed in conjunction with the review of the General Local Law 2014.	
	 There is ongoing attendance and participation by Council in Forum meetings. The group is primarily concentrating on the Gippsland Forum Westernport catchment area. Strategic Direction Statements (SDS) for Westernport and Gippsland Forums completed and potential projects identified. Projects considered for Council include: Using recycled water for gravel road maintenance which requires negotiation and input from water authorities and Environment Protection Agency (EPA); and Integrated Water Management Strategy for South Gippsland which requires approximately \$45,000 from Council to obtain dollar-for- dollar grant funding from the Department of Environment, Land, Water and Planning (DELWP). It should be noted that 2018/19 and 2019/20 grant funding allocation was being directed to prioritise SDS projects in drought affected areas of Victoria. The above Council projects are currently not being considered within the current 2019/20 grant funding. The earliest these projects could be 	
	considered would be in the 2020/21 financial year (approximately November 2020).	
by 30 June 2020.	Currently investigating possible alternatives to herbicides for roadside weed control. An 'Options Paper' will be prepared and anticipated to be presented to Council in April 2020.	
	by 30 June 2020.	by 30 June 2020.This will be undertaken and completed in conjunction with the review of the General Local Law 2014.There is ongoing attendance and participation by Council in Forum meetings. The group is primarily concentrating on the Gippsland Forum Westernport catchment area.Strategic Direction Statements (SDS) for Westernport and Gippsland Forums completed and potential projects identified.Projects considered for Council include:Using recycled water for gravel road maintenance which requires negotiation and input from water authorities and Environment Protection Agency (EPA); andIntegrated Water Management Strategy for South Gippsland which requires approximately \$45,000 from Council to obtain dollar-for- dollar grant funding from the Department of Environment, Land, Water and Planning (DELWP).It should be noted that 2018/19 and 2019/20 grant funding allocation was being directed to prioritise SDS projects in drought affected areas of Victoria.The above Council projects are currently not being considered would be in the 2020/21 financial year (approximately November 2020).by 30 June 2020.Currently investigating possible alternatives to herbicides for roadside weed control. An 'Options Paper' will be prepared and anticipated to be

Infrastructure Planning and Infrastructure Operations

Initiatives			
Indicator	Action/Target	Progress Comment	Status
Advocate infrastructure interests of the local boating community to the State Government,	by 30 June 2020.	Council has received a grant application from the Coast Guard to develop a Strategic Plan. This will be assessed as part of Round One of the Community Grants Program in November 2019.	
for access to improved facilities, car parking, boat ramp fees and financial support to the Coast Guard.		Council has an Economic Infrastructure Network which includes Gippsland Ports as members. This Initiative will be an agenda item for the Network's November 2019 meeting.	
		An internal working group will develop an Action Plan to support the advocacy of this initiative.	
Economic Development and Tourism		On 25 March 2019, the Victorian Government announced the abolishment of fees at all public recreational boat ramps in Victoria under the Better Boating Victoria program.	
		Council adopted at the 24 July 2019 Council meeting to abolish boat ramp launching and parking fees at the Port Welshpool Boat Ramp and to enter into a Better Boating Agreement with the Department of Transport (DoT).	
		Council has secured funding of \$65,000 (incl. GST) from DoT for the upkeep and maintenance of the boat ramp for the 2019/20 financial year.	

Indicator	Action/Target	Progress Comment	Status	
Number of investment- ready projects prepared for government funding. <i>Infrastructure Delivery</i>	Minimum of two projects ready at any time	 The following projects are shovel ready: Agnes River Road, Agnes Bridge Coal Creek Black Diamond Mine entry/exit upgrade Foster Indoor Stadium Upgrade Great Southern Rail Trail – Welshpool to Hedley Long Jetty Car Park and Toilet Foster Showgrounds irrigation Project There are numerous guardrail and footpath projects also shovel ready. 		
Kerbside collection waste diverted from landfill. <i>Infrastructure Planning</i>	Target range - 20 per cent to 60 per cent	July 2019 - September 2019 Kerbside collection waste diverted from landfill 50 per cent. Recycling - 1,010 tonnes Green waste - 999 tonnes		

percentage of compliance

Service Performance



LGPRF Target = 60% to 100% non-compliance range

′ - Calendar Year - this indicator is calculated from January to Decembe

* Note: There were 12 non-compliances, in which 10 were received in the month of September 2019 and not yet scheduled for inspection. The follow ups of the 12 non-compliances are scheduled to be completed in quarter two.

Enhance Organisational Development & Implement Governance Best Practice

Objective Overview

Council will focus on becoming a more responsive, innovative, productive and effective organisation that follows best practice in transparency and governance and continually improves delivery of services and projects.

Councillors will work with the organisation, community and other levels of government for the benefit of the Shire.

Council will explore ways to share services between partners and will work with communities to deliver cost effective facilities and services.

STRATEGIC OBJECTIVES

- 4.1 Develop Digital Strategies for Council and the Community.
- 4.2 Actively pursue continuous improvement and innovation, consider best practice and encourage the creation of higher valued services.
 - 4.2.1 Increase transparency through more items being held in open Council Meetings and communicating more clearly the reasons behind decisions.
 - 4.2.2 Enhance customer service experiences through the development of a continuous feedback and improved customer service system.
 - 4.2.3 Enhance staff skills, capabilities and wellbeing through the implementation and ongoing development of SGSC people.
- 4.3 Develop a 'Sustainable Service Delivery Strategy' that considers all of the services that Council provides and identifies operational and service delivery efficiency opportunities. The Strategy is to be adopted and ready for implementation in the 2021/22 Annual Budget and Long Term Financial Plan.

Annual Initiatives Year 3 2019/20

Major Initiatives

Continue involvement in the Gippsland Local Government Network Shared Services Project.

Corporate and Community Services and Business Innovation Technology

Initiatives

Identify efficiency measures that Council has achieved since the introduction of the Victorian Rate Capping System and present a report to Council by 30 December 2019.

Corporate and Community Services and Finance, Risk and Procurement

Develop a 'Sustainable Service Delivery Strategy' that considers all of the services that Council provides and identifies operational and service delivery efficiency opportunities.

The Strategy is to be adopted and ready for implementation in the 2021/2022 Annual Budget and Long term Financial Plan.

Chief Executive Officer and Business Innovation and Technology

Support Rural Councils Victoria's advocacy efforts requiring the Victorian Government to action recommendations from the 'Rural Inquiry into Sustainability of Rural Councils', identified as State Government responsibilities.

Chief Executive Officer



Service Performance Indicator

• Community satisfaction with Council decisions in the interest of the community

LGPRF (Reported annually in 2019/20 Annual Report)

Council Plan Indicator

Council will encourage community members to provide information to Council on matters affecting them at public presentation sessions, in line with Council's Public Presentation Policy and report on participation rates.

Innovation and Council Business

Council decisions made at meetings closed to the public will be monitored in accordance with LGPRF.

Innovation and Council Business

Council attendance at Council meetings will be monitored in accordance with LGPRF.

Innovation and Council Business

Productivity savings identified and reported annually.

Chief Executive Office

(Reported annually in 2019/20 Annual Report)

Progress Performance



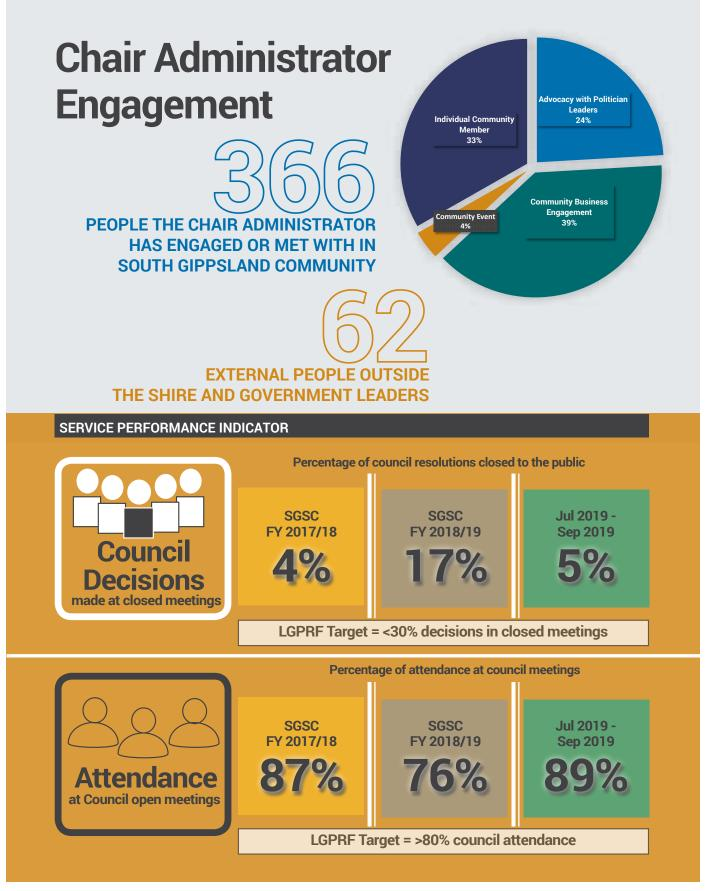
Major Initiative			
Indicator	Action/Target	Progress Comment	Status
Continue involvement in the Gippsland Local Government Network Shared Services Project.	by 30 June 2020.	In July 2018, Bass Coast, East Gippsland, Wellington and South Gippsland Shire councils announced an investigation of a shared services initiative to reduce duplication, create efficiencies and deliver cost savings.	
Corporate and Community Services and Business Innovation Technology		The Gippsland Shared Services (GSS) model aims to combine back office/corporate services and IT functions over an expected three-year transition period. Funding from the Victorian Government to implement this initiative has been secured, totalling \$4.5M.	
		Progress has commenced on the GSS Program with set-up and initiation activities undertaken. Meetings have been held with DELWP and State Government officials to help progress the Program.	
		Work is underway to refine the business case and confirm the GSS operating model design and structure to ensure targets are aligned and key milestones are delivered.	
		Next steps are to define technology selection criteria and confirm operating model design in preparation for procurement activities in 2020.	

Initiatives			
Indicator	Action/Target	Progress Comment	Status
Identify efficiency measures that Council has achieved since the introduction of the Victorian Rate Capping System and present a report to Council by 30 December 2019.	by 30 June 2020.	A report will be presented to Council at the 18 December 2019 Ordinary Meeting of Council.	
Corporate and Community Services and Finance, Risk and Procurement			

²⁶

Initiatives			
Indicator	Action/Target	Progress Comment	Status
Support Rural Councils Victoria's advocacy efforts requiring the Victorian Government to action recommendations from the 'Rural Inquiry into Sustainability of Rural Councils', identified as State Government responsibilities.	by 30 June 2020.	A submission is being prepared by Council on the Victorian Local Government Rating System Review closes in November 2019.	
Chief Executive Officer			
Develop a 'Sustainable Service Delivery Strategy' that considers all of the services that Council provides and identifies operational and service delivery efficiency opportunities.	by 30 June 2020.	A service review framework is in development.	
The Strategy is to be adopted and ready for implementation in the 2021/22 Annual Budget			
and Long term Financial Plan.			
and Long term Financial			
and Long term Financial Plan. <i>CEO and Business</i>	021 INDICATOR		
and Long term Financial Plan. <i>CEO and Business</i> <i>Innovation and Technology</i> COUNCIL PLAN 2017-2 Indicator	021 INDICATOR Action/Target	Progress Comment	Status
and Long term Financial Plan. <i>CEO and Business</i> <i>Innovation and Technology</i> COUNCIL PLAN 2017-2		Progress Comment Five per cent of all resolutions were in closed session. These items were closed due to matters that may prejudice the Council or any person, personnel and contractual matters. Council decisions closed to the public continues to be within target of less than 30 per cent.	Status
and Long term Financial Plan. <i>CEO and Business</i> <i>Innovation and Technology</i> COUNCIL PLAN 2017-2 Indicator Council decisions made at meetings closed to the public will be monitored in accordance with the LGPRF. <i>Innovation and Council</i>	Action/Target Target as per guidelines -	Five per cent of all resolutions were in closed session. These items were closed due to matters that may prejudice the Council or any person, personnel and contractual matters. Council decisions closed to the public continues	Status
and Long term Financial Plan.	Action/Target Target as per guidelines - <30 per cent.	Five per cent of all resolutions were in closed session. These items were closed due to matters that may prejudice the Council or any person, personnel and contractual matters. Council decisions closed to the public continues to be within target of less than 30 per cent.	Status

COUNCIL PLAN 2017-2021	INDICATOR	FACTS
Indicator	Action/Target	on Public Attendance
Council will encourage community members to provide information to Council on matters affecting them at public presentation sessions.	Public presentation sessions will be available for community members to participate in as per the Council's <i>Public</i> <i>Participation Policy</i> .	12 PUBLIC PRESENTATIONS
Progress Comment		
topic questions. A centrali	hity members to cil by making nissions or asking agenda sed Expression of Interest ocess via Council's website and responses.	SPEAKERS BOOLE ATTENDED IN THE GALLERY B99% ADMINISTRATOR
COUNCIL PLAN 2017-2021	INDICATOR	ADMINISTRATOR
Indicator	Action/Target	
Satisfaction with Council decisions (<i>Community satisfaction</i> rating out of 100 with how Council has performed in making decisions in the interests of the community)	Community satisfaction rating out of 100 with the performance of Council in making decisions in the interests of the community Equal to or higher than 2018/19 result of 40	PEOPLE SUBMITTED QUESTIONS ON AGENDA 1227 SIGNATURES ON
Innovation and Council Business		3 PETITIONS
Progress Comment		SUBMITTED
Survey results will be mad end of the financial year fo 2019/20 Annual Report.	le available by the or inclusion in the	QUESTIONS SUBMITTED TO MEETINGS 3222 LIVE STREAMING VIEWS



South Gippsland Shire Council Ordinary Meeting of Council No. 440 - 20 November 2019



Year to Date Financial Performance (Actual vs. Budget)

Operating Performance	Year to Date Actuals \$'000	Year to Date Budgets \$'000	Variance \$'000
Recurrent Income	14,830	15,130	(300)
Recurrent Expenditure	16,194	16,571	377
Operating Result	(1,364)	(1,441)	77

Capital Expenditure	Year to Date Actuals \$'000	Year to Date Budgets \$'000	Variance \$'000
Expenditure	1,579	3,491	(1,912)

Efficiency

Average residential rate per residential property assessment Average rates charged for each residential property



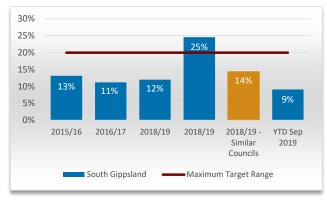
Expenses per property assessment

Council expenditure for each property



Percentage of staff turnover

Number of staff resignations and terminations divided by the average number of staff employed for the year



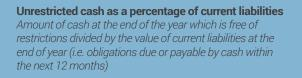
Note: Workforce turnover increased in 2018/19 due to staff redundancies associated with Council exiting the Aged and Disability Service in South Gippsland as of 31 March 2019.

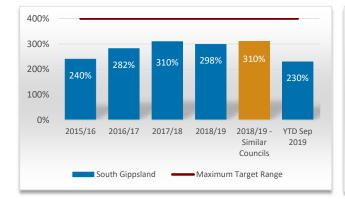
South Gippsland Shire Council Ordinary Meeting of Council No. 440 - 20 November 2019

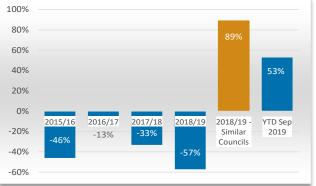
Liquidity

Current assets as a percentage of current liabilities

Value of current assets at the end of the year (i.e. assets that can easily be converted to cash within 12 months) divided by the value of current liabilities at the end of year (i.e. obligations due or payable by cash within the next 12 months)





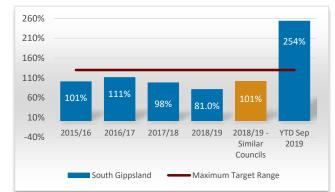


Obligations

32

Asset renewal as a percentage of depreciation

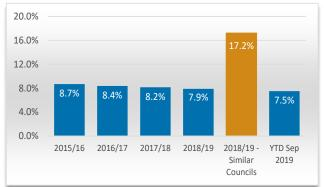
Expenditure on renewing existing assets or replacing existing assets to their original capability divided by the amount of depreciation on all assets



Note: The projected capital works budget has increased by \$22.3M compared to last year's actual due to carry forward works of \$11M. Capital renewal forecast expenditure for 2019/20 is \$30.28M out of a total of \$34.84M and projected depreciation is \$11.94M.

Loans and borrowings as a percentage of rates

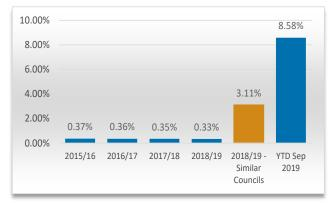
Value of interest bearing loans and borrowings at the end of the year divided by rates raised for the year



South Gippsland Shire Council Ordinary Meeting of Council No. 440 - 20 November 2019

Obligations

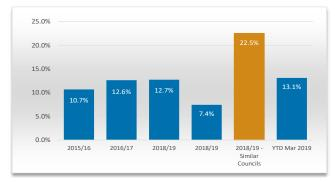
Loans and borrowings repayments as a percentage of rates Interest bearing loan and borrowing repayments for the year divided by rates raised for the year



Note: An interest only loan has become payable in 2019/20. This has caused the spike in the graph. Previously, only the interest component was recognised as payable in the current year whilst the loan amount was recognised as a non-current liability. Provision has been made for the loan and will be paid out in full in November 2019.

Non-current liabilities as a percentage of own source revenue Value of non-current liabilities at the end of year (i.e. obligations not due or payable by cash within the next 12 months) divided by total

revenue excluding government grants, contributions for capital works and the value of assets received from developers



Note: The dip to 7.4 per cent forecast for 2019/20 is due to Council paying out its interest only loan in November 2019. A new loan for the Mirboo North Pool is also forecast to be drawn down in 2019/20. The long term component of the pool loan at June 2020 is less than the long term component of the interest only loan at June 2019. The YTD figure of 13.1 per cent is due to the pay out of the interest only loan occurring in November 2019.



Operating Position

Adjusted underlying surplus (or deficit) as a percentage of underlying revenue

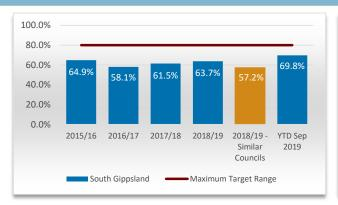
Surplus or deficit for the year excluding non-recurrent government grants received for capital purposes, contributions for capital works and the value of assets received from developers divided by total revenue excluding non-recurrent government grants received for capital purposes, contributions for capital works and the value of assets received from developers



Stability

Rates as a percentage of adjusted underlying revenue *Rates raised for the year divided by total revenue excluding non-recurrent government grants received for capital purposes, contributions for capital works and the value of assets received from developers*





0.80%



Capital Works Program Traffic Light Report

CAPITAL WORKS PROGRAM

The below tables highlight the progress of the Capital Works Program for the period July 2019 to September 2019.

As at end of September 2019, a total of 31 (20%) projects have been completed or are on-track for completion by the end of this financial year.

Details on the individual Capital Work Program projects are highlighted on the following pages.



NOT YET PROJECT COMPLETE **ON TRACK** HOLD SCHEDULED ABANDONED 104 5 26 0% 10% 20% 40% 50% 60% 90% 100% 30% 70% 80% Note: above graph demonstrates the number of projects as at year to date 1 July 2019 to 30 September 2019

South Gippsland Shire Council Ordinary Meeting of Council No. 440 - 20 November 2019

QUARTER PROGRESS STATUS SUMMARY AS AT SEPTEMBER 2019

Progress on Capital Works Program

PROGRESS STATUS ON CAPITAL WORKS PROGRAM AS AT SEPTEMBER 2019

Asset Category	Project Count	COMPLETE	ON TRACK	BEHIND SCHEDULE	HOLD
BRIDGES	3	1	1	0	1
BUILDINGS	8	1	2	1	0
CARAVAN PARKS	11	0	3	1	0
CIVIL OTHER	1	0	0	0	1
CULVERTS	1	0	1	0	0
DRAINAGE	2	0	2	0	0
FOOTPATHS	11	0	2	0	1
GUARDRAILS	3	0	2	0	0
MAJOR PROJECTS	4	0	0	3	0
PLAYGROUNDS	6	0	0	1	0
POOLS	6	0	2	1	0
RECREATION	15	1	5	1	1
ROADS	76	0	3	0	0
WASTE	6	2	3	0	1
TOTALS	153	5	26	8	5



PROGRESS STATUS ON CAPITAL WORKS PROGRAM AS AT SEPTEMBER 2019

Projects that are not yet scheduled to commence are programmed throughout the course of the year as they are dependant on the construction season and contractor availability. Other projects are also programmed later in the year to ensure they are not being carried out during peak holiday season when tourism numbers increase dramatically.

Not all project costs are budgeted in the current financial year as some projects have been carried forward from previous years or projects can be staged over more than one financial year.

Asset Category	NOT YET SCHEDULED	CARRY FORWARD	PROJECT ABANDONED
BRIDGES	0	0	0
BUILDINGS	4	0	0
CARAVAN PARKS	7	0	0
CIVIL OTHER	0	0	0
CULVERTS	0	0	0
DRAINAGE	0	0	0
FOOTPATHS	6	1	1
GUARDRAILS	0	1	0
MAJOR PROJECTS	0	0	1
PLAYGROUNDS	5	0	0
POOLS	3	0	0
RECREATION	6	1	0
ROADS	73	0	0
WASTE	0	0	0
TOTALS	104	3	2

BREAKDOWN	OF C	APIT/	AL V	VOI	rks f	PRO	OGRA	M AS A	AT SEF	PTEM	BER 2019
COMPLETE	/	10	N TRA	ACK				BEHIND SCHEDUL			ON HOLD
Project	Project Count	2019/20	Actuals	0	019/20 riginal Judget		2019/20 Draft Revised	Status	% Complete	Completion Quarter	Project Comments For "On-hold" - "Abandoned" - "Behind Schedule"
Bass Valley Road, Bena bridge replacement (KB080)	1	s		\$	101,459	\$	101,459		-	-	Investigation underway to determine best bridging solution taking into account presence of Gippsland Giant Earthworms.
Ruby Arawata Road, Ruby Bridge Replacement (Wb330)	1	\$	123,285	\$	100,000	\$	183,211	1	100%	Q1	
Timms Road, Poowong North Bridge Replacement (Id 6767; Kb330)	1	\$	500	\$	621,000	s	621,000	۲	10%	-	Design underway, expected completion in November 2019.
Bridge Program Total	3	\$ 1	23,785	\$	822,459	\$	905,670				
Fish Creek Kindergarten Refurbishment (Prom Coast Children'S Centre)	1	\$	360	\$	364,155	\$	364,155	۰	30%	-	Construction commenced.
Korumburra Community Hub	1	\$	9,780	\$	2,563,000	\$	2,639,326	•	5%	-	Master Plan for site location at 4 Victoria Street prepared and scheduled to be presented to Council at a Strategic Briefing Session in November 2019.
Baromi Community Space – Toilet (Baromi Park Masterplan & Associated Works)	1	\$	8,467	\$	50,000	\$	98,879		15%	-	Contract awarded. Delayed due to Native Title hold period (expired 7 October 2019).
Korumburra Recreation Reserve - Change Room Refurbishment	1	s	4,065			\$	83,969	1	100%	Q1	Carry forward project from 2018/19.
Coleman Park, Korumburra Toilet Refurbishment	1	\$	-	\$	189,357	s	189,357	Scheduled for Q2	-	-	
Foster Childrens Centre Refurbishment	1	s		\$	80,373	\$	80,373	Scheduled for Q3	-	-	
Foster War Memorial Refurbishment	1	\$	-	\$	141,604	\$	141,604	Q3 Scheduled for Q3	-	-	
Mirboo North Hall Refurbishment	1	\$	-	\$	80,373	\$	80,373	Scheduled for	-	-	
Buildings Total	8	\$	22,942	Ś	3,468,862	\$	3,678,036	Q3		1	
Waratah Bay Caravan Park - Fire Fighting Services	1	s		s	120,000		139,500		80%	-	Fire hose reel works completed. Final element of works to be completed is the upgrade of fire services water supply pipeline.
Waratah Bay Caravan Park - Southern Block Amenities Upgrade	1	s	46,200			\$	204,924		95%	-	Carry forward project from 2018/19 due to delays with contractor, soft spot variations, and laundry / plumbing variations. Project construction complete apart from variation works.
Waratah Bay Caravan Park - New Power Heads	1	\$		\$	15,000	\$	30,375	۲	85%	-	Replacement of switchboard yet to be completed.
Waratah Bay Caravan Park - Camp Toilets	1	\$	-	\$	153,750	s	153,750	Scheduled for Q2	-	-	
Long Jetty Port Welshpool Caravan Park - Cabin Replacement	1	\$	-	\$	152,664	s	152,664	Scheduled for Q3	-	-	
Long Jetty Port Welshpool Caravan Park - Residence / Kiosk	1	ŝ	-	\$	62,420	\$	62,420	Scheduled for Q3	-	-	
Long Jetty Caravan Park - Storage Shed	1	\$	-	\$	3,921	\$	3,921	Scheduled for Q3	-	-	
Long Jetty Port Welshpool Caravan Park - Camp Kitchen and Communal Area	1	\$		\$	45,261	\$	45,261	Scheduled for Q3	-	-	
Long Jetty Port Welshpool Caravan Park - New Cabins Program	1	\$	-	\$	64,620	\$	64,620	Scheduled for Q3	-	-	
Long Jetty Port Welshpool Caravan Park - Toilet Block	1	\$	59,431			s	151,759	9	95%	-	Carry forward project from 2018/19. Project construction complete apart from variation works. Expect completion October 2019.
Yanakie Caravan Park - Toilet Block	1	\$	-	\$	134,590	\$	134,590	Scheduled for Q3	-	-	
Caravan Parks Total	11	\$ 1	05,631	\$	617,636	\$	857,435				

BREAKDOWN	OF C	API	ITAL V	٧O	RKS F	PR	OGRA	M AS A	AT SEF	PTEM	BER 2019
COMPLETE	/		ON TRA	ЧСК				BEHIND SCHEDUL			ON HOLD
Project	Project Count	2019)/20 Actuals		2019/20 Original Budget		2019/20 Draft Revised	Status	% Complete	Completion Quarter	Project Comments For "On-hold" - "Abandoned" - "Behind Schedule"
Coal Creek Capital Projects	1	\$	-	\$	130,383	\$	130,383			-	Full capital program and scopes under review.
Coal Creek Total	1	\$	-	\$	130,383	\$	130,383				
Major Culvert - Renewal Program - Harding And Lawson Road, Fish Creek	1	s	-	\$	95,427	\$	95,427	9	5%	-	Works progressing.
Culverts Total	1	\$	2,138	\$	95,427	\$	95,427				1
Walkerville Retarding Basin Upgrade	1	\$	2,176	\$	100,000	\$	100,000		10%		Design complete. Works to be undertaken in February 2020.
Sanders Lane, Korumburra Drainage Rehabilitation	1	\$	53,181			\$	129,879		90%	-	Carry forward project from 2018/19. Valuations have been completed and consent obtained to work within the properties so works can progress prior to the creation of easements.
Drainage Total	2	\$	64,468	\$	100,000	\$	229,879				
Jumbunna Road, Korumburra Footpath Extension	1	s	2,686	\$	906,000	\$	915,684	9	10%	-	Civil design nearing completion, awaiting structual design for retaining walls. Process for compulsary aquisition has been started for land between Sommers Crescent and the Secondary College.
Old Waratah Road, Fish Creek Footpath Extension	1	s	-			\$	126,269	٠	10%	-	Carry forward project from 2018/19. Residents surveyed on their preference on the construction of the footpath. Results to be presented to Council at a future meeting.
Great Southern Rail Trail - Leongatha To Korumburra	1	\$	-	\$	1,000,000	\$	1,000,000	۹	5%	-	Preliminary design complete.
Great Southern Rail Trail - Welshpool To Hedley	1	s	-	\$	500,000	\$	500,000	Carry Forward	-	-	Grant funding unsuccessful. Efforts being focused on GSRT Leongatha to Korumburra this financial year.
Horn Street, Leongatha Footpath Extension	1	\$	-	\$	28,500	\$	28,500	Scheduled for Q2	-	-	
Mckitterick Street, Meeniyan Footpath Extension	1	\$	-	\$	18,596	\$	18,596	Scheduled for Q2	-	-	
Peacock Street Mirboo North Footpath Extension	1	\$	-	\$	68,760	\$	68,760	Scheduled for Q2	-	-	
Koala Drive, Koonwarra Footpath Extension	1	\$	-	\$	20,520	\$	20,520	Scheduled for Q2	-	-	
Grand Ridge East, Mirboo North Footpath Extension	1	\$	-	\$	31,240	\$	31,240	Scheduled for Q2	-	-	
Whitelaw Street, Meeniyan Footpath Renewal	1	\$	-	\$	197,869	\$	197,869	Scheduled for Q2	-	-	
Boundary Road, Foster Footpath Renewal	1	s	-	\$	29,070	\$	29,070	Project Abandoned	-	-	Major culvert on Boundary Road is due to be replaced in 2020/21 therefore kerb & channel levels will be changing Footpath will be constructed as part of the culvert project.
Footpaths Total	11	\$	56,025	\$	2,800,555	\$	2,936,508				
Gwyther Siding Road, Koonwarra Guardrail Replacement	1	s	-	\$	37,315	\$	37,315	9	15%	-	Works progressing.
Sewells Road, Koonwarra Guardrail Replacement	1	\$	-	\$	40,732	\$	40,732		15%	-	Works progressing.
McDonalds Road, Meeniyan Guardrail Replacement	1	\$	-	\$	37,314	\$	37,314	Carry Forward	-	-	Project carried forward as further investigations are required on land tenure.
Guardrails Total	3	\$	1,204	\$	115,361	\$	115,361				

BREAKDOWN OF CAPITAL WORKS PROGRAM AS AT SEPTEMBER 2019											
COMPLETE		ON TR	٩СК			BEHIND SCHEDUL			ON HOLD		
Project	Project Count	2019/20 Actuals		2019/20 Original Budget	2019/20 Draft Revised	Status	% Complete	Completion Quarter	Project Comments For "On-hold" - "Abandoned" - "Behind Schedule"		
Baromi Community Space – Nature Based Playground (Baromi Park Masterplan & Associated Works)	1	\$ 2,500	\$	49,879	\$ 49,8	79 🥥	5%	-	Designs are still in progress.		
Whitelaw Street, Meeniyan Kindergarten Replacement	1	\$ -	\$	36,900	\$ 36,9	Q4	-	-			
Saturn Reserve, Venus Bay Playground Replacement	1	\$ -	\$	41,000	\$ 41,0	Q4	-	-			
Shingler Street, Leongatha Playground Replacement	1	\$	\$	30,750	\$ 30,7	Q4	-	-			
Speight Street, Loch Playground Replacement	1	\$ -	\$	51,250	\$ 51,2	Q4	-	-			
Station Street, Foster Playground Replacement	1	\$ -	\$	43,050		Q4	-	-			
Playgrounds Total	6	\$ 3,241	\$	252,829	\$ 252,82	29					
Toora Swimming Pool Stage 2 (Splash Park)	1	\$ 3,000	\$	630,702	\$ 630,70	02	20%	-	Grant funding application successful. One tender submission received which was over budget, therefore project needs to be retendered. Splash Park design and construction tender awarded.		
Toora Swimming Pool Stage 2 (Carpark Upgrade)	1	\$ -				•	5%	-	Project now being delivered separately to the Splash Park project. Carpark design complete. Carpark construction to commence after next season (mid April 2020).		
Mirboo North Pool Design and Construction	1	\$ 4,496	\$	5,485,000	\$ 5,468,29	90 🥯	5%	-	Tender negotiations underway.		
SPLASH Leongatha - Design of Tiered Seating	1	\$ -	\$	29,907	\$ 29,9	07 Scheduled for Q2	-	-			
SPLASH, Leongatha - Concourse And Changeroom Resurfacing Works	1	\$ -	\$	255,679	\$ 255,6	79 Scheduled for Q4	-	-			
Foster Swimming Pool - Pool Plant Works	1	\$ -	\$	197,269	\$ 197,2	59 Scheduled for Q4	-	-			
Pools Total	4	\$ 7,496	\$	6,145,609	\$ 6,128,89	99					

BREAKDOWN OF CAPITAL WORKS PROGRAM AS AT SEPTEMBER 2019											
COMPLETE		ON TR	ACK		BEHIND SCHEDULED			ON HOLD			
Project	Project Count	2019/20 Actuals	Original Budget	Draft Revised	Status	% Complete	Completion Quarter	Project Comments For "On-hold" - "Abandoned" - "Behind Schedule"			
Leongatha Business Precinct Project - Bair Street	1	\$ 38,456	\$ 2,682,946	\$ 2,682,946	5 🔘	5%	-	Water main relocation due for completion November 2019. Electrical design complete and tender being prepared.			
Great Southern Rail Trail - Leongatha Railway Station Stage One	1	\$ -	\$ 425,000	\$ 425,000) 😐	5%	-	Master plan, scope, and staging to be determined. Rail removal packaged with the rest of the Great Southern Rail Trail extension project.			
Mirboo North Active Play (Baromi Park Masterplan & Associated Works)	1	\$ -	\$ 300,000	\$ 297,827	7 🧿	10%	-	Planned to commence design in October 2019. Design progressing.			
Baromi Community Space – Arts Performance (Baromi Park Masterplan & Associated Works)	1	\$ -	\$ 85,000	\$ 80,227	7 💿	5%	-	Structural design complete. Awaiting completion of Active Play design in order to package these projects and go out to tender.			
Korumburra Skate Park	1	\$ -	\$ 240,000) \$ 249,896	5	-	-	Additional grant funding has been successfully secured. Location of the skate park being determined through the Korumburra Hub master planning process.			
Venus Bay Jetty	1	\$ 82,892		\$ 48,136	5 🔘	95%	-	Carry forward project from 2018/19. Jetty works complete. Boat ramp divider works planned for October 2019.			
Korumburra Recreation Centre	1	\$ 13,869		\$ 13,343	3 🚀	100%	Q1	Carry forward project from 2018/19.			
Venus Bay Environmental Projects - Van Cleefe Reserve Master Plan Implementation	1	\$ -	\$ 105,000	\$ 115,000	0 🔘	20%	-	Works progressing.			
Yanakie Caravan Park - Power Head Replacement Program	1	s -	\$ 9,881	\$ 9,881	Scheduled for	-	-				
Yanakie Caravan Park - Stage 2 Fire Fighting	1	\$ -	\$ 232,080	\$ 232,080	Scheduled for	-	-				
Long Jetty Caravan Park - New Power Heads	1	s -	\$ 5,790	\$ 5,790	Cohodulad for	-	-				
Long Jetty Caravan Park - Power Head Replacement Program	1	\$ -	\$ 5,205	5 \$ 5,205	O - h - dul - d f - a	-	-				
Yanakie Caravan Park - Electrical Upgrade	1	s -	\$ 165,560	\$ 165,560	Scheduled for Q4	-	-				
Yanakie Caravan Park - New Power Heads	1	\$ -	\$ 14,871	\$ 14,871	Cohodulad for	-	-				
Venus Bay Skate Park	1	\$ -	\$ 250,000	\$ 250,000	Carry Forward	-	-	Concept plan and cost estimate complete. Location to be determined once the Jupiter Park Master Plan is complete.			
Recreation Total	15	\$ 136,387	\$ 4,521,333	\$ \$ 4,595,762	2			· ·			

BREAKDOWN OF	- CA	PIT	AL W	ΌF	RKS PI	R06	GRAN	1 AS A [.]	T SEP	ТЕМВ	ER 2019
COMPLETE	/	(ON TRA	٩СК			S	BEHIND SCHEDUL			ON HOLD
Project	Project Count	pject 2019/20 Actuals Or		2019/20 Original Budget	[)19/20 Draft evised	Status	% Complete	Completion Quarter	Project Comments For "On-hold" - "Abandoned" - "Behind Schedule"	
Civil - Loch Main Street Renewal (Stage-1)	1	\$	164,188	\$	611,000	\$	671,117		85%	-	Street reconstruction works progressing.
Civil Capital Works Design	1	Ś	92,189	Ś	204,000	Ś	207,058		45%	-	Designs progressing.
Gardner Lane Poowong	1	\$	-	\$	257,000		257,000		5%	-	Designs progressing as per Design Program.
Jeetho West Road, Jeetho Rehabilitation	1	\$	-	\$	331,200	\$	331,200	Scheduled for 02	-	-	Project now being delivered under the Reseal Program.
Reseal Preparation Program	26	ŝ	130,455	Ś	880,631	Ś	880,631	Scheduled for	-	-	
Loch Poowong Road, Loch - Sealed	1	\$,	s	869,000	¢	600,000	Q2 Scheduled for			
Rehabilitation	1	Ş	-	Ş	009,000	Ş	600,000	Q2	-		
Main South Road, Poowong Roads - Sealed Rehabilitation	1	\$	417	\$	130,000	\$	200,000	Scheduled for Q2	-	-	
Reseal Program	37	\$	3,724	\$	1,575,000	\$	2,380,660	Scheduled for 03	-	-	
Sealed Rehabilitation Program	1	\$	9,603	\$	493,370	\$	493,370	Scheduled for	-	-	
Dollar Road, Dumbalk - Sealed	1	ŝ	125,000	Ś	125,000	Ś	300,000	Q3 Scheduled for	-	_	
Rehabilitation	-	•	,	•		•		Q3			
Dyrings Road, Foster Roads - Sealed Rehabilitation	1	\$	342,000	\$	342,000	\$	500,000	Scheduled for Q3	-	-	
Mardan Road, Koorooman - Sealed Rehabilitation	1	\$	-			\$ 300,00		Scheduled for Q3	-	-	New project included due to Jeetho West Road, Jeetho now being delivered under Reseal program.
Bena-Kongwak Road, Bena - Sealed Rehabilitation	1	\$	-			\$	150,000	Scheduled for Q3	-	-	New project included due to high priority safety works.
Roads to Recovery (Federal Government Funding)	1	\$	-	\$	712,623	\$	712,623	Scheduled for	-	-	
Korumburra Commercial	1	Ś	-	s	164,000	Ś	169.503	Scheduled for	-	-	
Streetscape Design								Q3			
Roads Total	76	\$	801,936	\$	6,694,824	\$	8,153,160				
E-Waste Shed - Koonwarra Transfer Station	1	\$	62,080			\$	67,000	۲	95%	-	New fully funded grants project due to change in Victorian Government legislation to ban all e-waste from going to landfill as of 1 July 2019.
E-Waste Shed – Mirboo North Transfer Station	1	\$	14,808			\$	62,007	8	95%	-	New fully funded grants project due to change in Victorian Government legislation to ban all e-waste from going to landfill as of 1 July 2019.
E-Waste Shed – Korumburra Transfer Station	1	\$	-			\$	92,800	٠	-		New fully funded grants project due to change in Victorian Government legislation to ban all e-waste fro going to landfill as of 1 July 2019. Project on hold due problematic site conditions.
E-Waste Shed – Venus Bay Transfer Station	1	\$	54,626			\$	53,237	4	100%	Q1	New fully funded grants project due to change in Victorian Government legislation to ban all e-waste fro going to landfill as of 1 July 2019.
E-Waste Shed – Foster Transfer Station	1	\$	66,562			\$	65,800	4	100%	Q1	New fully funded grants project due to change in Victorian Government legislation to ban all e-waste from going to landfill as of 1 July 2019.
Koonwarra Landfill Cell 3 Cap Rehabilitation / Vegetation	1	\$	(7,591)					۲	30%	-	Carry forward project from 2018/19.
Waste Management Total	6	Ś	190,486			Ś	340,844				

BREAKDOWN OF CAPITAL WORKS PROGRAM AS AT SEPTEMBER 2019										
COMPLETE	/	С	N TRA	СК			BEHIND SCHEDUL			ON HOLD
Project	Project Count	2019/2	0 Actuals	2019/20 Original Budget		2019/20 Draft Revised	Status	% Complete	Completion Quarter	Project Comments For "On-hold" - "Abandoned" - "Behind Schedule"
Agnes Falls Contribution	1	s	37,622		\$	490,595	3	-	-	Carry forward project from 2018/19. Detailed design review underway. Expected to be completed next quarter (Oct-2019).
Leongatha Gymnastics Extension	1	s	1,108		\$	205,967	3	5%	-	Carry forward project from 2018/19. Tenders received. Additional budget required. Scope under review.
Leongatha and District Netball Association Courts Redevelopment	1	\$	6,374		s	774,494		5%	-	Carry forward project from 2018/19. Design complete and tender to be advertised next quarter (Oct-2019). Department of Environment Land Water and Planning (DELWP) consent received. Structural certification for retaining wall received.
Stony Creek Equestrian Park	1	s	17,550		\$	80,550	Project Abandoned	-	-	Carry forward project from 2018/19. Project abandoned at the 25 September 2019 Ordinary Council Meeting as the Event and Exhibition Centre Feasibility Study does not provide adequate justification to support the proposal (not economically viable).
Major Projects Total	4	\$	61,099	\$	- \$	1,551,606				

ENVIRONMENTAL UPGRADE AGREEMENTS

Environmental Upgrade Agreements for South Gippsland – no agreements in place since Council adopted the initiative in December 2016.



9 Smith Street, (Private Bag 4) Leongatha Victoria 3953 P: (03) 5662 9200 F: (03) 5662 3754

council@southgippsland.vic.gov.au www.southgippsland.vic.gov.au